

ROAD SAFETY TIPS FOR PARENTS TEACHERS AND CHILDREN

STOP

shutterstock.com • 401410855

Wear

helmet

ROAD SAFETY Vocabulary & Rules

SPEED LIMIT DRIVEKOO









TRAFFIC LIGHTS






BOAD TRAFFIC SIGNS

Road signs are classified under the three heads.

1.MANDATORY SIGNS

2. CAUTIONARY SIGNS 3.INFORMATORY SIGNS



MORE BOAR SIGNS








NO CYCLING


NO RIGHT TURN














ZEBRA CROSSING

ROAD/STREET







PAVEMENT


BRIGHT VEST





TO CROSS THE STREET SAFELY!

TRAFFIC RULES



STEPS TO BE TAKEN FOR PREVENTING ROAD ACCIDENTS


- ***** EXISTING SPEED LIMITS SHOULD BE BROUGHT DOWN FURTHER.
- × 90% OF ACCIDENTS CAN BE AVOIDED BY STRICT ENFORCEMENT OF SPEED LIMITS.
- HEAVY PENALTY SHOULD BE IMPOSED ON ALL THOSE WHO CROSS SPEED LIMITS. IF THIS IS STRICTLY IMPLEMENTED, NOBODY WILL DARE TO GO A THIGH SPEED.
- HELMET SHOULD BE MADE COMPULSORY BY LAW IN EVERY STATE. HELMET SHOULD BE MADE COMPULSORY FOR BACK SEAT RIDERS ALSO.
- ENSURE THAT THE MONEY RECOVERED AS ROAD TAXIS FULLY UTILIZED FOR THE CONSTRUCTION/MAINTENANCE OF ROADS.



TO BE SAFE ON THE ROAD

- **1.DON'T PLAY FOOTBALL BY THE ROAD.**
- 2. STOP, LOOK AND LISTEN BEFORE YOU CROSS.
- **3. WEAR BRIGHT CLOTHES AT NIGHT.**
- 4. FIND A SAFE PLACE TO CROSS.
- **5. DON'T RUN ACROSS THE ROAD.**
- 6. WALK ON THE PAVEMENT

DON'T PLAY OR RUN ON ROAD



DRIVE SAFE.CROSS SAFE.AND BE SAFE.

THANK MARKED AND A STATEMENT OF A ST